




Evaluation of drone, airplane and ground sprayers in simulated corn fungicide application

Steve Li, Livia Pereira, Thiago Bento Caputti

Department of Crop, Soil, and Environmental Sciences, Auburn University



Untreated plants






Bellefonte, Pennsylvania

Veltyma fungicide sprayed at 7 oz/A with 0.5 oz/A of Justified (drift reducing agent and deposition aid)

2 GPA with T40

13 ft height, 32 fps, 27-28 ft swath width

Photo credit to: Tyler Fleck and Flecks Ag Services of Warriors Mark, Pennsylvania



Objectives and Hypothesis



Objective

To compare spray
deposition and canopy
penetration of sprayer
drones and airplane on
tassel stage corn



Question???

Will propeller downwash, spray volume and addition of DRA enhance spray deposition and canopy penetration?



Questions???

Will spray direction according to crop row affect droplet deposition and canopy penetration?

1st App.: June

2nd App.: July

 Two experiments were conducted at Columbia, AL and Blakely, GA during summer 2023.





 Two experiments were conducted at Columbia, AL and Blakely, GA during summer 2023. 1st App.: June



2nd App.: July



1st: Experiment treatments

#	Treatment	Application method	Droplet size / Nozzle	Rate (% v/v)	GPA	Flight speed (mph)	Swath (ft)	Flight direction
1	No DRA	DJI Agras T30	TeeJet XR 110015	-	2	15	25	
2	No DRA	DJI Agras T40	300 µm	-	3	20	29	
3	No DRA	DJI Agras T40	300 µm	-		22	33	
4	IntactPro	DJI Agras T40	300 µm	0.25		22	33	N-S
5	Experimental DRA	DJI Agras T40	300 µm	1.0		22	33	
6	Ultralock	DJI Agras T40	300 µm	1.0	2	22	33	
7	Accudrop	DJI Agras T40	300 µm	1		22	33	
8	No DRA	DJI Agras T40	300 µm	-		22	33	W-E
9	No DRA	1996 Thrush S2R-turbo	Teejet XR 8010 and 8015s	-		160	83	N-S

^{*}GPA= gallons per acre

^{*}All spray application had Rhodamine WT dye

^{*}Flight height was 10 ft for all treatments



- Rhodamine WT spray dye: 34
 g/acre rate for all treatments,
 equipment and spray volume
- Each drone block approximately2 acres
- Each airplane block 8 acres
- Collection at 50, 100, and 150 ft from front of the block
- 25 samples per transect (rep), 3 reps
 - Total of 75 plants sampled per treatment (High, ear, and low leaf)





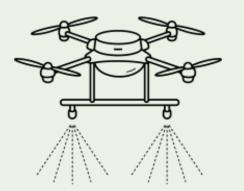
Columbia AL site


Thicker canopy 250 + bushel field irrigated



Blakely GA site

Thinner canopy 250+ bushel field irrigated







Water
Sensitive
Paper (WSP's)
+ Mylar card





Materials and Methods

Sample analysis:

Wash mylar cards with distilled water

Transferred the liquid to vials

Leaf Area Index (LAI) machine

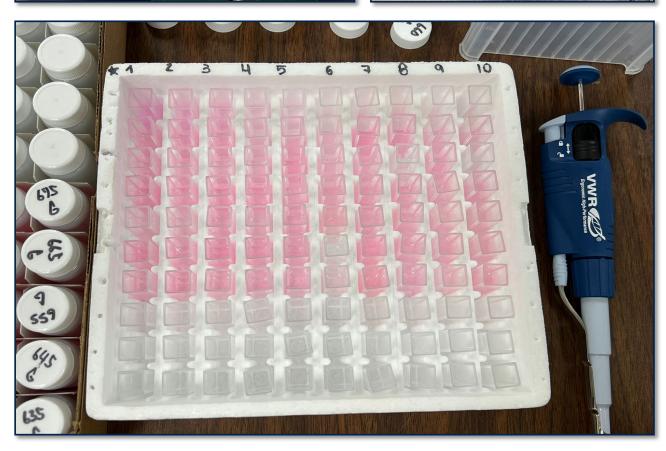
Trilogy®Laboratory Fluorimeter

Standardized by leaf area and initial dye conc.

All data analyzed in SAS 9.4 using Proc GLIMMIX, means comparisons generated with Tukey's HSD, α = 0.05







Weather data at Columbia, AL:

#	Treatment	Application method	GPA	Wind speed (mph)	Wind direction	Temperature (F)
1	No DRA	DJI Agras T30	2	5	NNE	88
2	No DRA	DJI Agras T40	3	9	SW	87
3	No DRA	DJI Agras T40	2	0	N	83
4	IntactPro	DJI Agras T40	2	12	WSW	89
5	Experimental DRA	DJI Agras T40	2	14	WSW	89
6	Ultralock	DJI Agras T40	2	5	SSE	87
7	Accudrop	DJI Agras T40	2	5	SSW	93
8	No DRA (W-E)	DJI Agras T40	2	9	WSW	88
9	No DRA	Airplane	2	12	SW	79

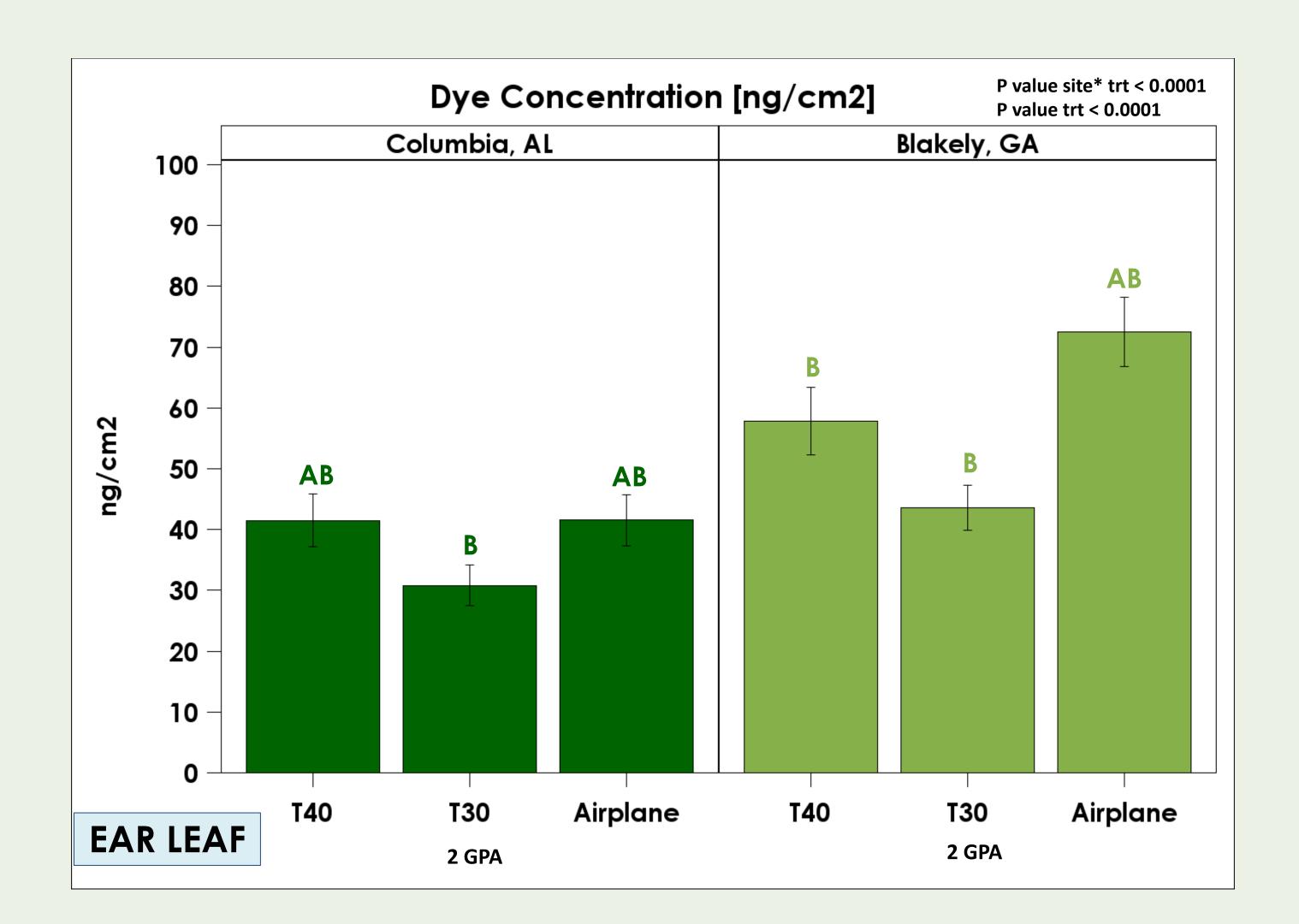
Data collected with WatchDog 2000 Series (Spectrum Technologies, Aurora, IL)

Weather data at Blakely, GA:

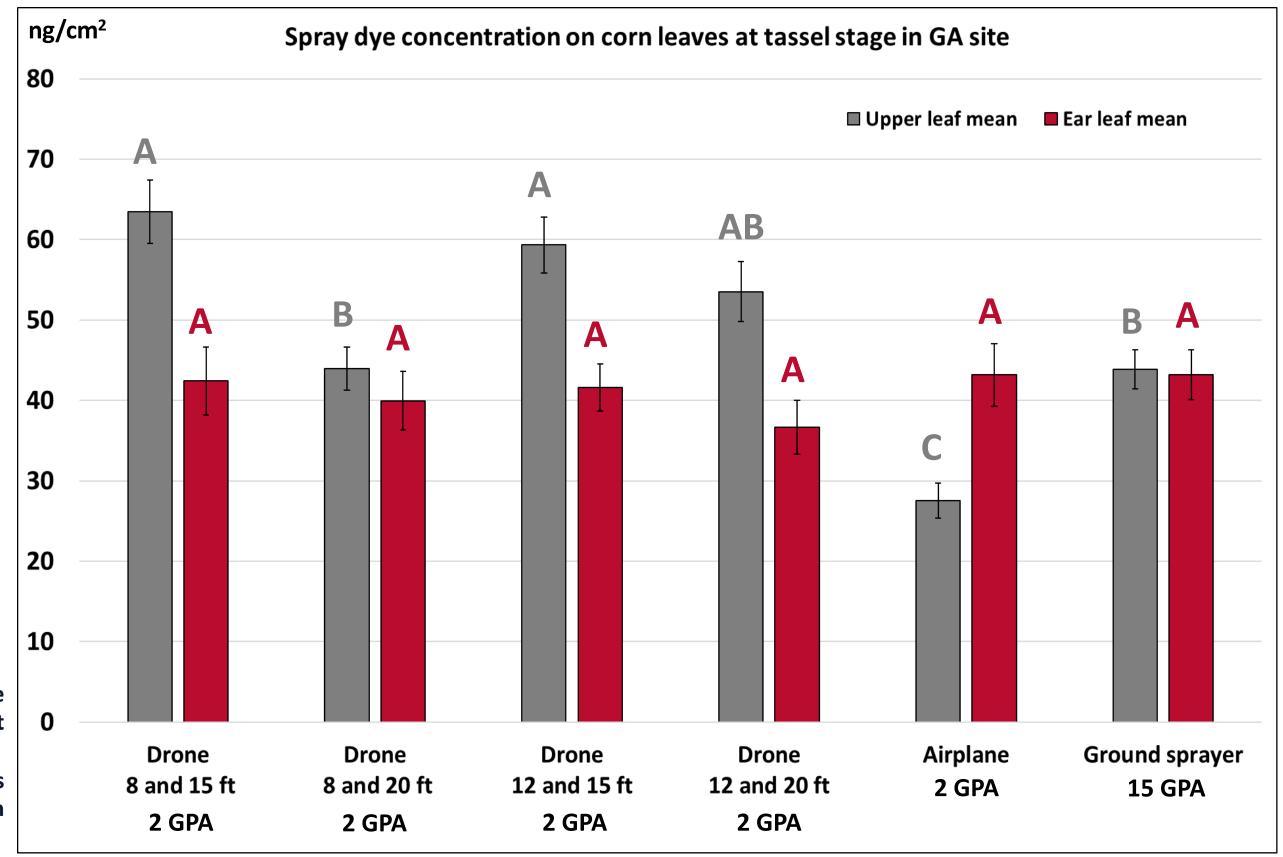
#	Treatment	Application method	GPA	Wind speed (mph)	Wind direction	Temperature (F)
1	No DRA	DJI Agras T30	2	12	NW	88
2	No DRA	DJI Agras T40	3	13	W	90
3	No DRA	DJI Agras T40	2	8	SW	83
4	IntactPro	DJI Agras T40	2	9	SSW	85
5	Experimental DRA	DJI Agras T40	2	7	NNW	87
6	Ultralock	DJI Agras T40	2	10	WNW	92
7	Accudrop	DJI Agras T40	2	13	WNW	93
8	No DRA (W-E)	DJI Agras T40	2	9	NW	86
9	No DRA	Airplane	2	12	SW	79

Data collected with WatchDog 2000 Series (Spectrum Technologies, Aurora, IL)





2022 Results - Dye concentration on ear leaves, Blakely GA

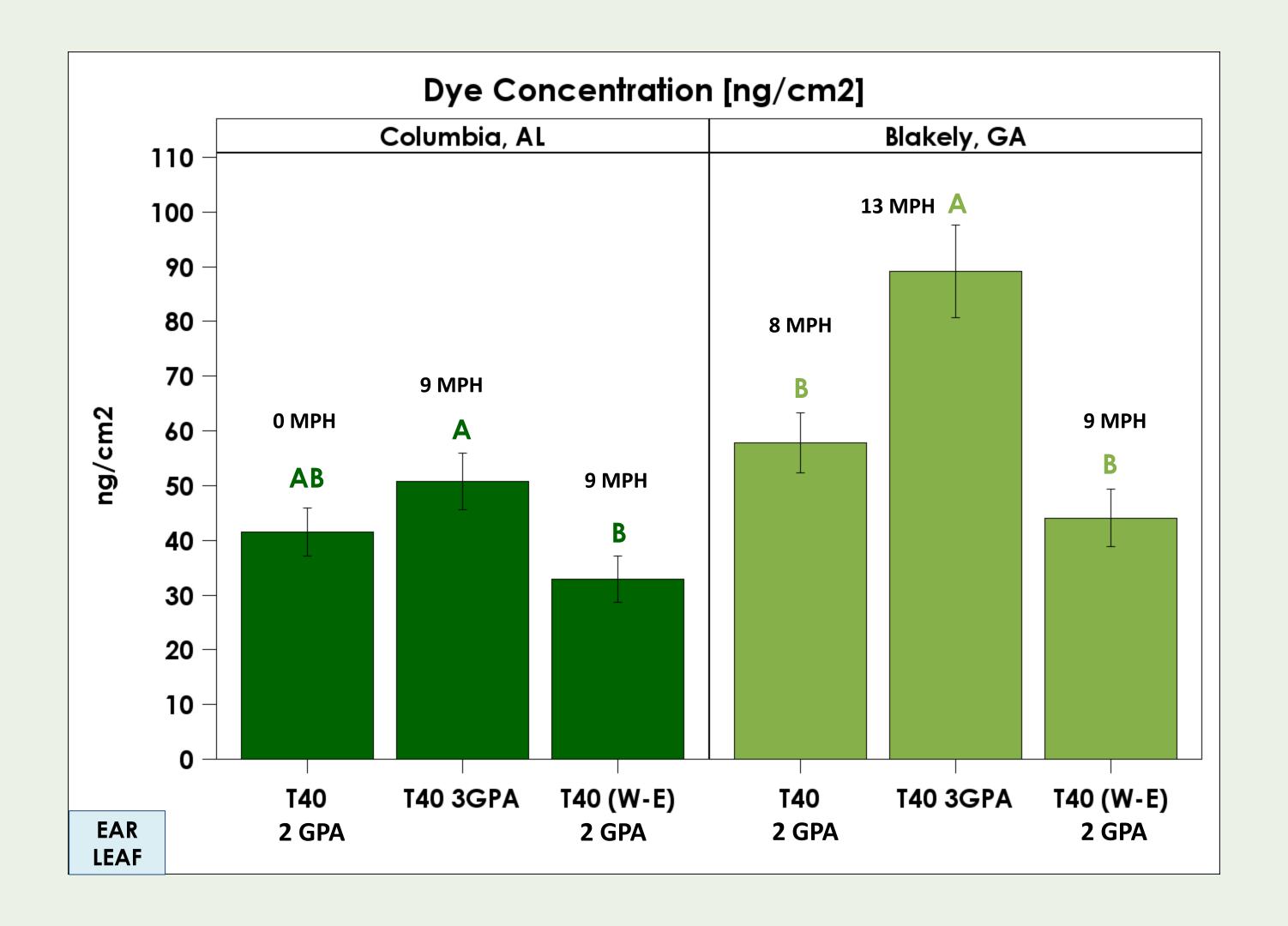


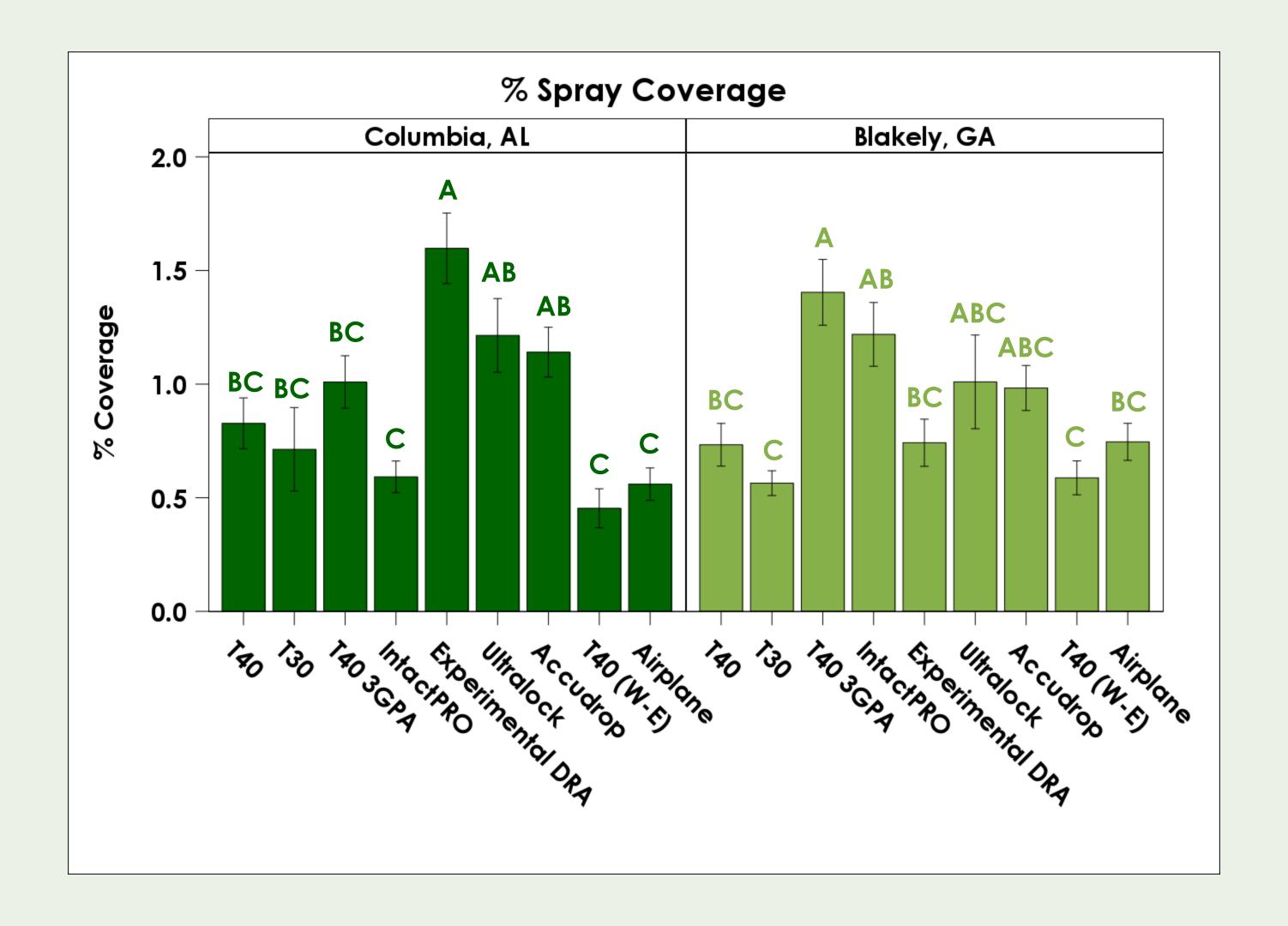
T30 and airplane 2 GPA

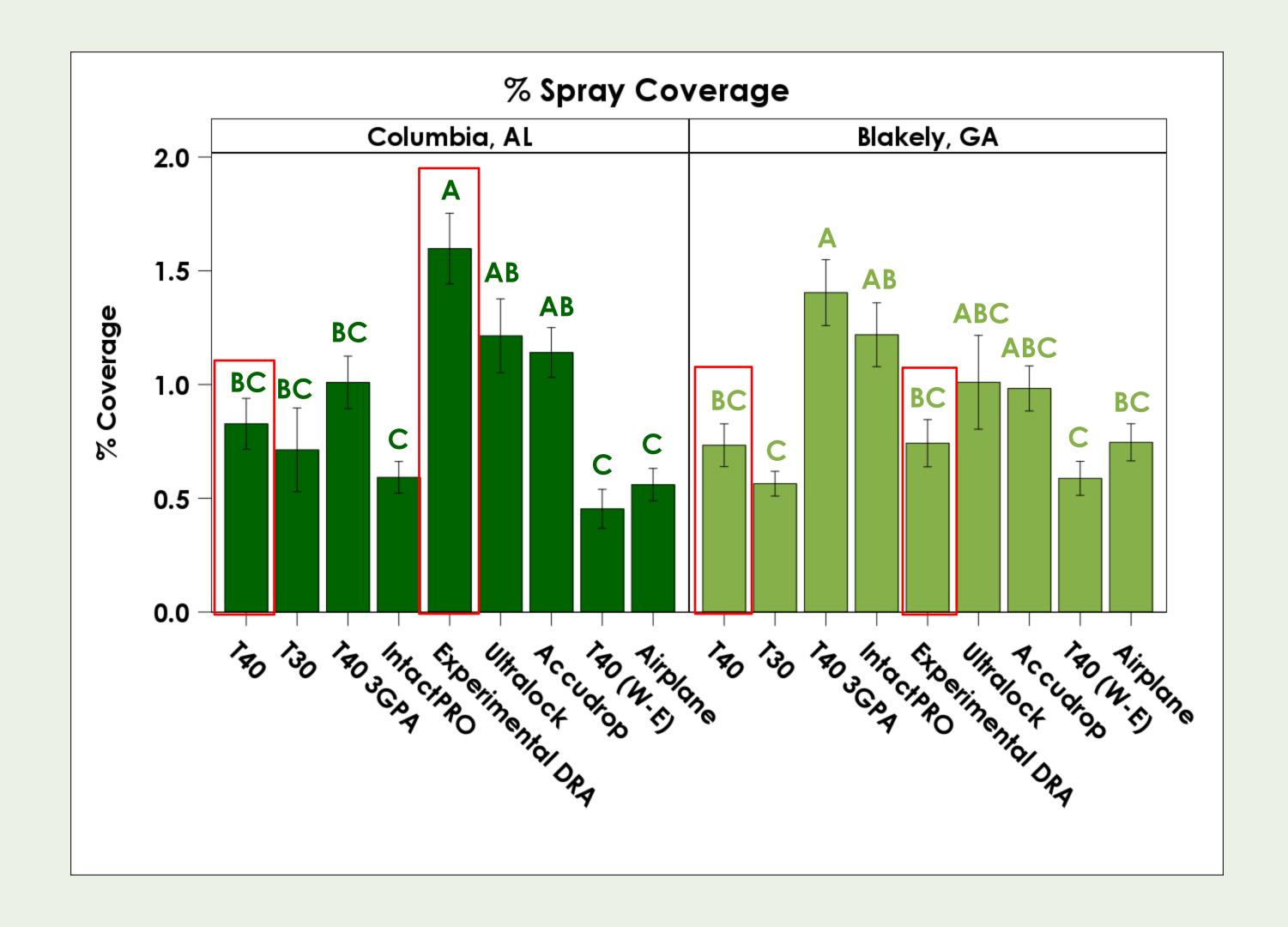
Ground sprayer 15 GPA

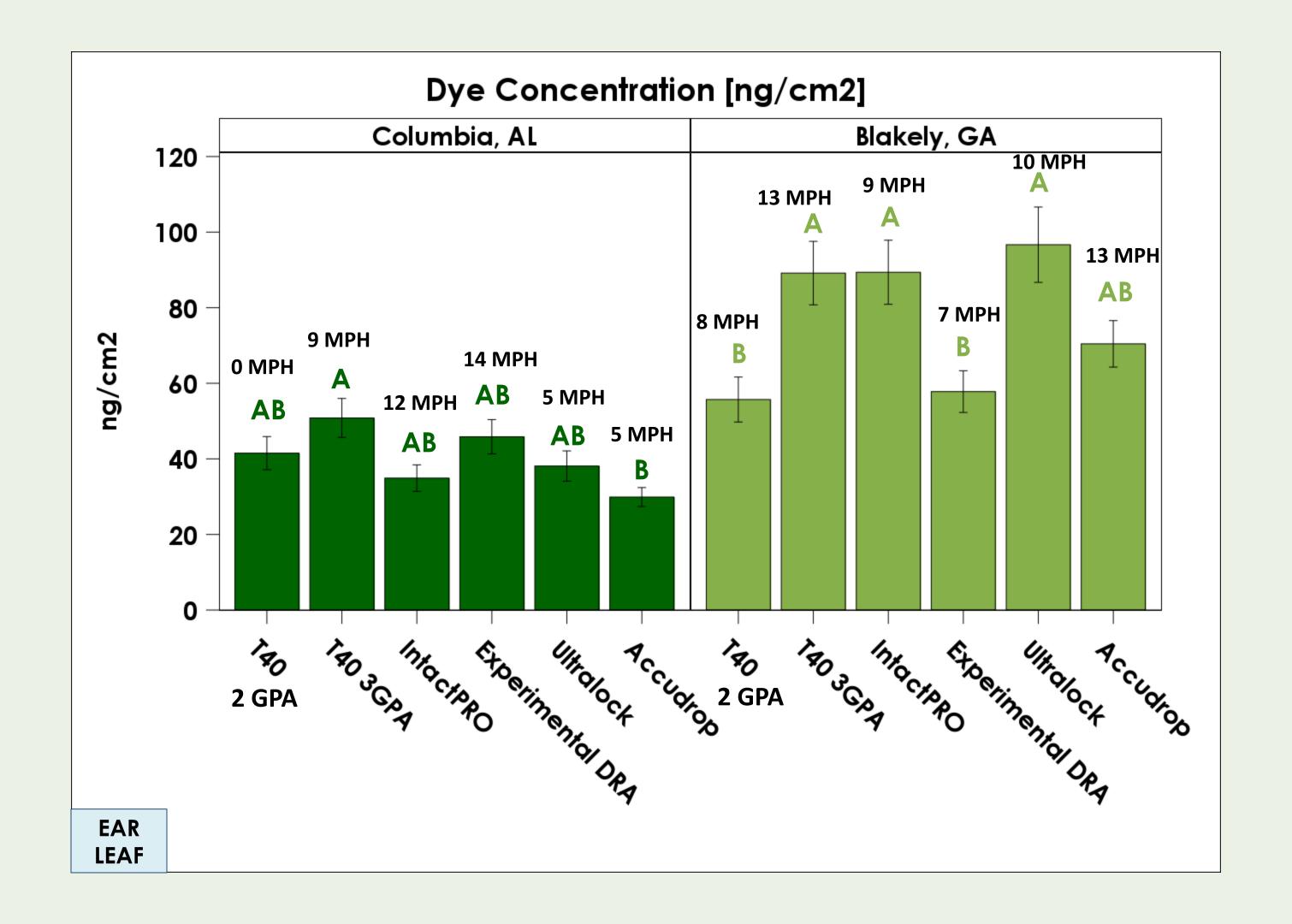
36 inch row corn

Means followed by the same letter in same color are not significantly different(α =0.05); Letters of different colors cannot be compared to each other.











Columbia, AL



Blakely, GA








Drone No DRA

Drone with DRA



Summary (1st Exp.)

- Less canopy density resulted in higher deposition values (dye deposition GA > AL)
- Flight direction of the drone does not show a significant impact in dye concentration
- DRA increased dye deposition and % coverage, but performance of individual product was inconsistent across two locations
- Higher spray volume (3 GPA vs 2 GPA) increased deposition and demonstrated more resistance to wind

- Two experiments were conducted at Columbia, AL and Blakely, GA during summer 2023.
- Corn canopy is thinner and drier in the July application than June app.

1st App.: June



2nd App.: July



2nd: Experiment treatments

#	Treatment	Application method	Droplet size / Nozzle	Rate (% v/v)	GPA	Flight speed (mph)	Swath (ft)
1	No DRA	DJI Agras T40	300 µm	-	2	22	33
2	IntactPro	DJI Agras T40	300 µm	0.25	2	22	33
3 & 4	No DRA	Airplane	Various	-	2	160	83

^{*}GPA= gallons per acre

^{*}All spray application had Rhodamine WT dye

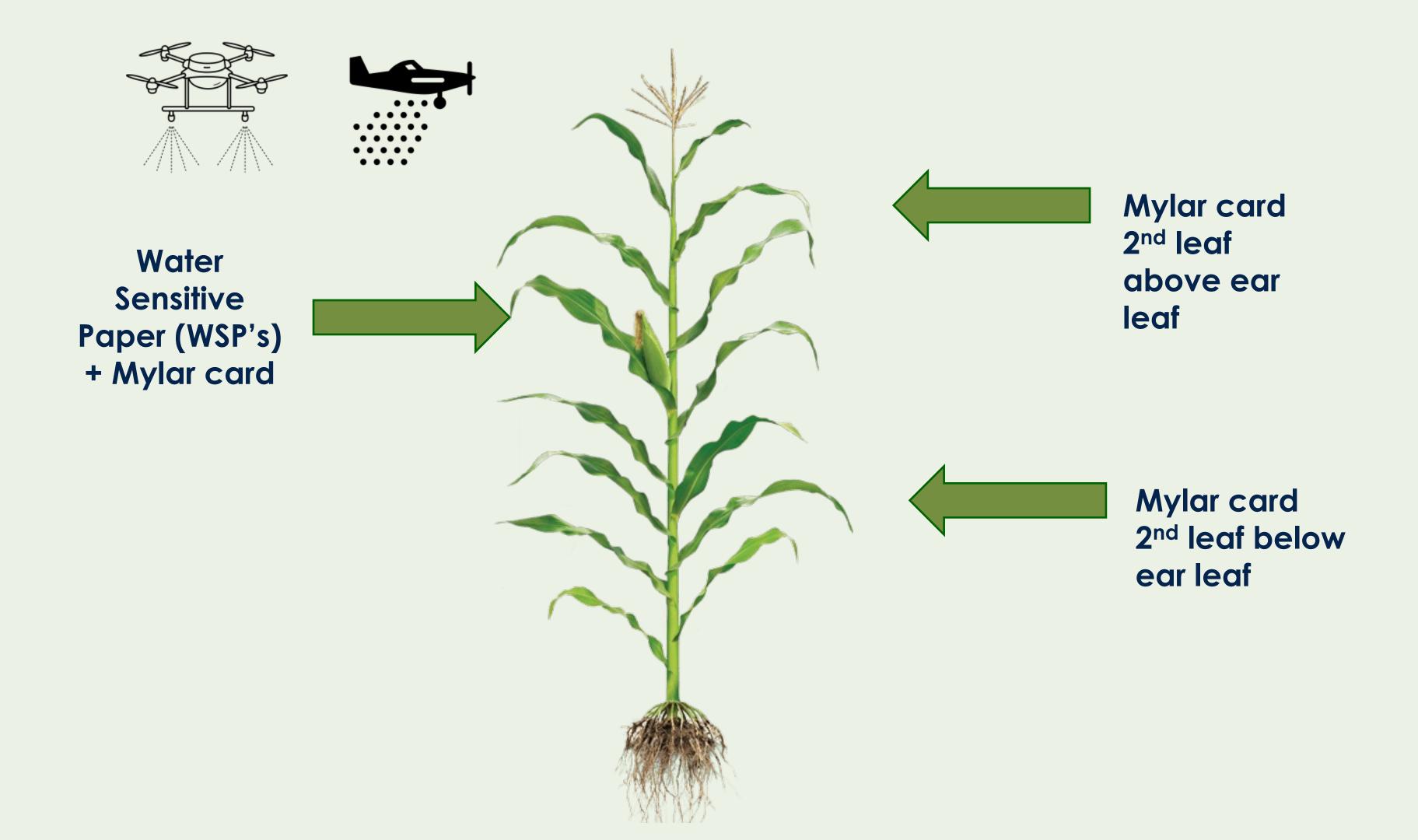
^{*}Flight height was 10 ft for all treatments

Spray plane information

2nd application (July 19th, 2023. 3-4:30 pm)

• Plane 1: Air tractor 802 with 800-gal tank. Nozzle type CP 256, 40 degree flat fan nozzles, 0.06 orfices. Pressure 40 PSI. Speed 170 MPH. Swath 87 ft. Altitude 12 ft

• Plane 2: Air tractor 602 with 630-gal tank. Nozzle type CP-09-3P straight stream, 0.062 orfices. Pressure 60 PSI. Speed 160 MPH. Swath 83 ft. Altitude 12 ft.

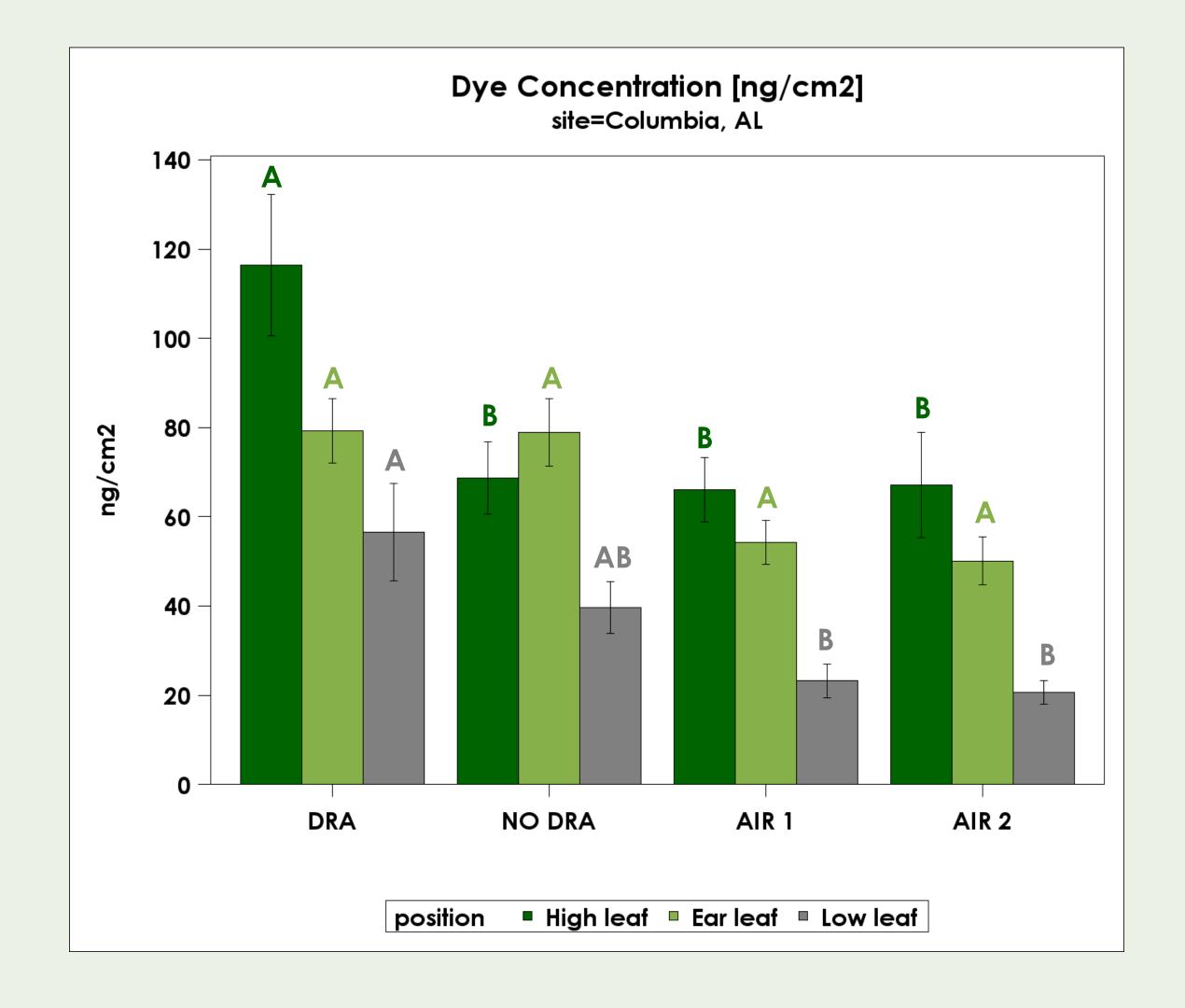


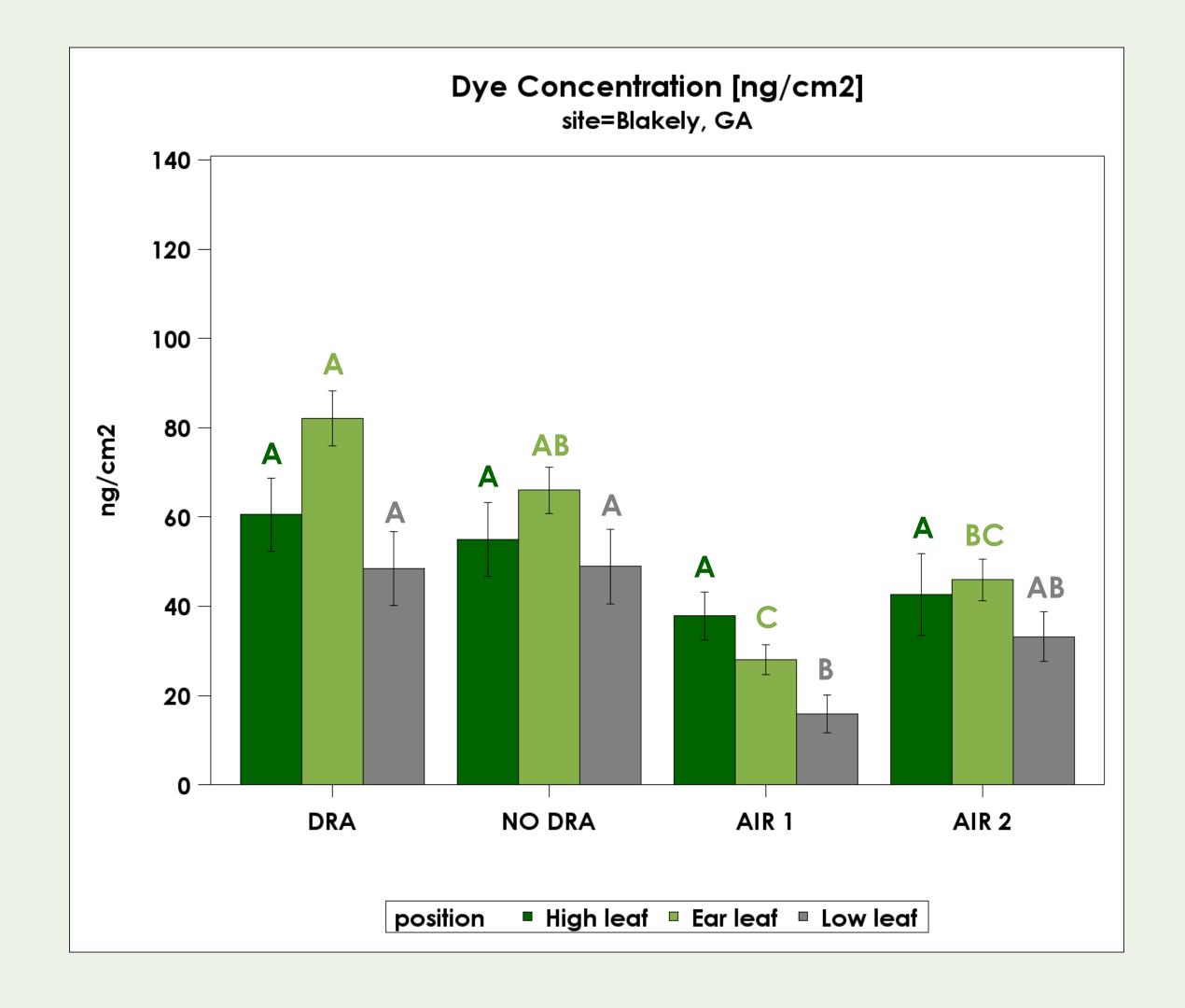
Weather data at both locations:

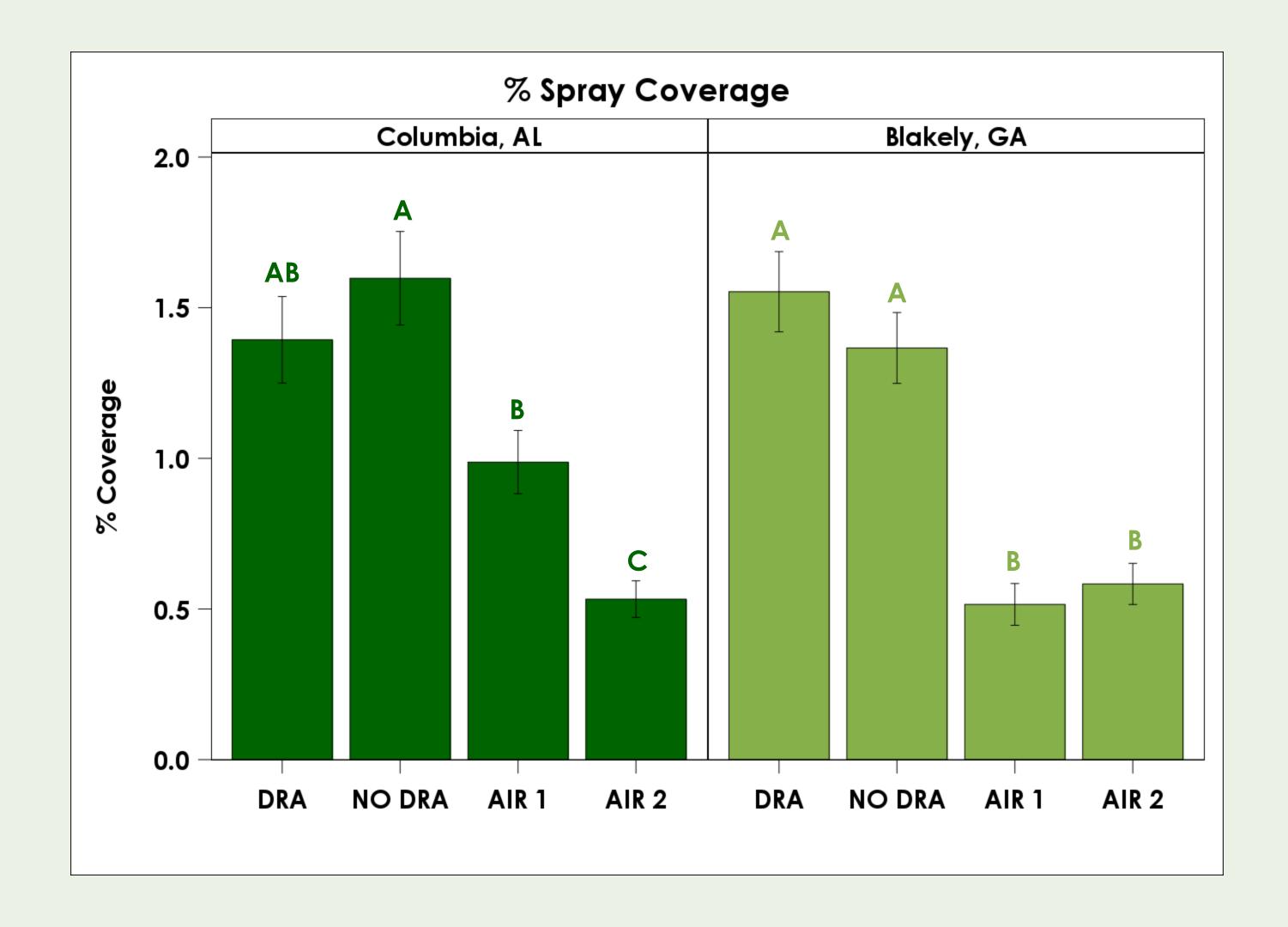
Site	#	Treatment	Application method	GPA	Wind speed (mph)	Wind direction	Temperature (F)
	1	No DRA	DJI Agras T40	2	10	WNW	92
Columbia, AL	2	IntactPro	DJI Agras T40	2	10	NWW	92
/ \ <u>-</u>	3 & 4	No DRA	Airplane	2	8	W	91
	1	No DRA	DJI Agras T40	2	9	SW	89
Blakely, GA	2	IntactPro	DJI Agras T40	2	7	WNW	85
.	3 & 4	No DRA	Airplane	2	8	W	91

Data collected with WatchDog 2000 Series (Spectrum Technologies, Aurora, IL)









So why there are some significant deposition and coverage differences this time between airplane and drone???





My assumptions (further validation needed)


- 1. Thinner and drier canopy
- 2.Droplet size and spectrum differences
- 3. Propeller downdraft

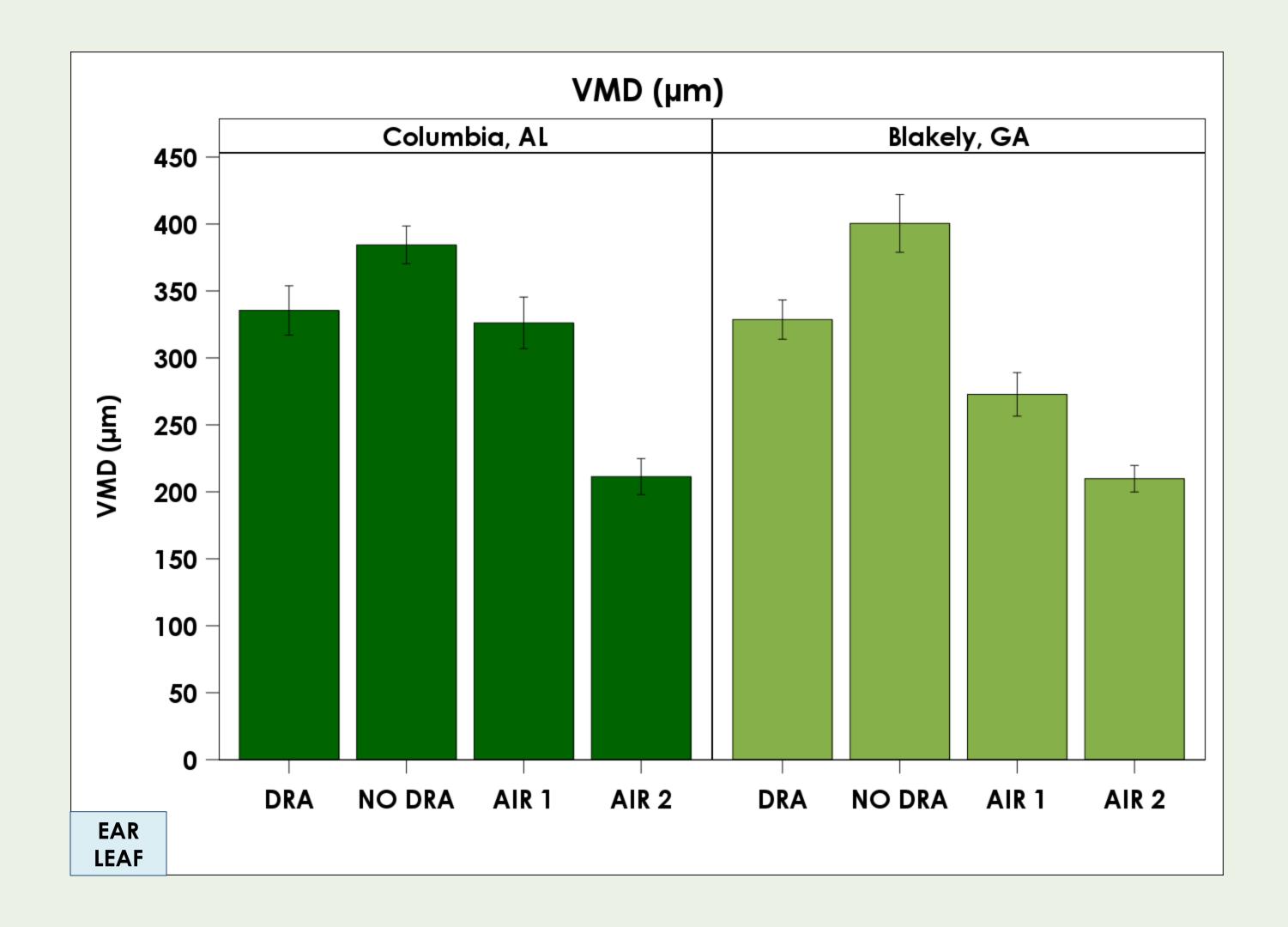




























Summary (2nd Exp.)

- Dye deposition similar between drone and airplane, slightly favoring drone on ear leaves
- DRA effect diminished as canopy dried up, only trend of deposition increase was seen
- Drone showed the trend to blew more fluorescent dye deeper into corn canopy than airplanes, possibly to the downwash under the propellers (Dengeru et al., 2022)



Conclusions

- Airplane and spray drone performed similarly in 2022 and 2023 June field trial. No statistical differences were observed
- DRA in general is very beneficial to increase deposition. However, identify the best one is difficult due to the inconsistence found in the results
- 3 GPA demonstrated better deposition and wind resistance than 2 GPA
- Flight direction did not affect dye deposition
- Thinner or more open canopy may favor spray drone slightly more than airplane due to the propeller downdraft. DRA effect starts to diminish in this type of canopy

Future Research

Repeat, repeat, repeat!!! Multistate collaboration in 2024 corn application trials including Midwest locations

Acknowledgements

- Farmers collaborators: Andy Williams, Josh Creel and Caleb Traugh
- Alabama wheat and feed grain commission for providing funding
- My grad students Livia Pereira, Thiago Caputti, student interns and undergrad student workers







FB group: @ Agricultural drones for the US



steveli@auburn.edu